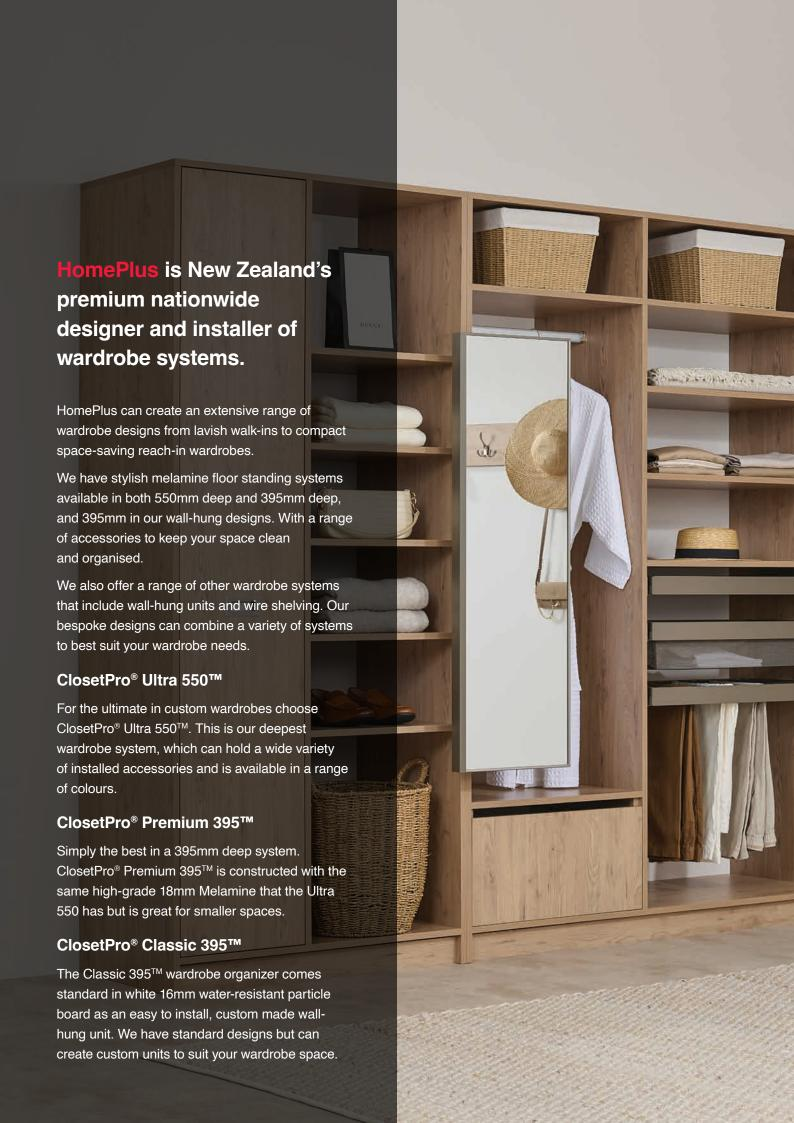
WARDROBES & STORAGE





www.homeplus.co.nz

For free measure and quote call 0800 466 375





CLOSETPRO® ULTRA 550™





CLOSETPRO® ULTRA 550™

ClosetPro® wardrobe organisers are a premium system designed with solid melamine cabinetry and our our ClosetPro® Ultra 550mm deep system is the deepest on offer. Combined with a range of sleek aluminium components the system produces a variety of storage configurations that will cater to all your wardrobe storage requirements, designed specifically for your home.

HIDDEN STORAGE:

Hide your precious items away when they are in storage. Our systems are custom made for you and can feature unique designs such as this pull-out shoe and clothing compartment that is available only with our 550mm deep units.

- 550mm deep
- 18mm Melamine
- Height 2150 2180mm
- Drawers soft close, white inside, face coloured to your choice
- Colour There are a wide variety of timber and coloured finishes available. Talk to your HomePlus team to pick a style that suits you.





GENNARO™

Gennaro[™] is a premium range of accessories specifically for our 550mm deep ClosetPro[®] Ultra 550[™] wardrobes. The Gennaro[™] products are designed to be modular so they can be shuffled to suit your needs and are finished with top of the line Pearl Grey coloured materials and soft close runners.

Store your valuables, folded clothes, and pants conveniently away with the easy open GennaroTM drawers.

The Gennaro[™] range can be installed façade free or installed behind melamine panels that match the rest of your wardrobe.

BASKET

The Gennaro[™] Basket is a great storage option for folded clothes. Available in two widths and sitting on soft close runners, the Gennaro[™] basket is the perfect place for your favourite sweaters.

- Widths 564 & 764mm
- Min Depth 420mm
- Colour Pearl Grey




JEWELLERY DRAWER

Keep your most precious pieces secluded and tidy with the Gennaro[™] Jewellery Drawer. Padded compartments keep your valuables protected and organised, ready for a night out or special occasion.

- Widths 564 & 764mm
- Min Depth 420mm
- Colour Pearl Grey



CLOSETPRO® ULTRA 550™ ACCESSORIES



PANT RACK

A pant rack is the perfect way to store your pants. Keep them crease free and ready to wear. With freely sitting rails you can add and remove them as you please.

- Widths 564 (8 rails) & 764mm (11 rails)
- Min Depth 420mm
- Colour Pearl Grey

SHOE RACK

Your best shoes are tucked away ready to go. The Gennaro $^{\text{TM}}$ Shoe Rack keeps your shoes tidy, and aerated on convenient mesh racks.

- Widths 564 & 764mm
- Min Depth 420mm
- Colour Pearl Grey







ROTATING MIRROR

The most versatile mirror in your house is built into a ClosetPro. The Gennaro™ Rotating Mirror is a great addition for your wardrobe. Slide it away into the wardrobe when you are done preparing. The mirror can also be installed into our 395mm deep units.

- \bullet Dimensions 61 W x 352 D x 1200mm H
- Colour Pearl Grey

CLOSETPRO® PREMIUM 395™





CLOSETPRO® PREMIUM 395™

ClosetPro® is also available in a 395mm deep shelf design. Ideal for keeping a little more floor space when you need it and is a more economical version without sacrificing style and quality. The 395mm system comes in the same 18mm melamine as the 550mm design, so dependable style is certain.

OUR DRAWERS AND THE HIDDEN JEWELLERY DRAWER

We have a low, medium, and full height range of drawers to suit the situation. The low profile drawer is installed in conjunction with the hidden jewellery drawer. The medium works when five drawers are required. The full height (Standard) version provides a full height drawer side, much like a full melamine constructed wardrobe. The benefit is premium, lightweight drawers and hidden runners.

The hidden jewellery drawer tucks neatly away to help keep your most valuable items safe and sound.

- 395mm deep
- 18mm Melamine
- Height 2150 2180mm
- **Colour** There are a wide variety of timber and coloured finishes available. Talk to your HomePlus team to pick a style that suits you.



All drawer fronts are available with Euro gap design or sleek Aluminium strip handles.

WARDROBES & STORAGE

CLOSETPRO® CLASSIC 395™

CLOSETPRO® CLASSIC 395™

The ClosetPro® Classic white wardrobe organiser system is easy to install, with a simple design and elegant finish.

Our wall hung options are a great choice when space is limited. Available in standard white or a custom colour of your choice, there are a range of configurations to choose from or you can design a setup specific to your home.

- 395mm deep
- Comes standard in white 16mm moisture resistant particle board
- Maximum height 1800mm
- **Drawers** Soft close, white, available in three sizes
- Colour There are a wide variety of timber and coloured finishes available in ClosetPro® Premium 18mm Melamine coated MDF. Talk to your HomePlus to pick a style that suits you.







The ClosetPro® Classic system can come with either a square front or mitred front edge, also choose your drawer and shelf combination to fit your needs, run completely with either shelves or drawers, or mix it up.

AMEDEO™ COMPONENTS

The Range of Amedeo[™] components installed in either the Ultra 550, Premium 395, or Classic 395 ClosetPro® and offers some incredibly helpful features for your walk in or reach in wardrobe.

BELT RACK

Hang your belts ready for use. This convenient Amedeo $^{\text{TM}}$ belt rack keeps your belts handy, tidy, and out of the way when you don't need them.

- Dimensions 350 D x 56 W x 88mm H
- Colour Pearl Grey, Satin Nickle, Colour Powder Coated





TIE RACK

Keep your ties crinkle free and ready to go. When you want to choose one, Slide the AmedeoTM rack out for easy picking.

- Dimensions 350 D x 60 W x 78mm H
- Colour Pearl Grey, Satin Nickle, Colour Powder Coated



TROUSER RACK

The Amedeo™ pop out trouser rack is a great way to store your important pants. Keep them ready to go and easy to access, the rack will slide out so that you can choose the right pants.

- Only available in 564mm width
- 11 rails
- Dimensions 350 D x 564 W x 65mm H
- Colour Pearl Grey, Satin Nickle, Colour Powder Coated



VALET ROD

Often your racks will be full no matter how spacious your wardrobe is. The Amedeo™ valet rod is the perfect accessory to hang your recently ironed and ready to go clothing items on before you dress. Slide it away when you're done.

- Dimensions 350 D x 29 W x 81mm H
- Colour Pearl Grey, Satin Nickle, Colour Powder Coated





CLOSETPRO® ACCESSORIES

SCARF RACK

Keep your scarfs under control with the Amedeo™ Scarf Rack. Another great slide away accessory to help keep your wardrobe tidy and easy to access.

- Dimensions 350 D x 45 W x 105mm H
- Colour Pearl Grey, Satin Nickle, Colour Powder Coated



LINEN SHELF

One of the keys to fresh linen is making sure there is plenty of airflow. Install a ClosetPro® ALluminium Linen Shelving system for simple and dependable linen shelving.

- Maximum width 900mm
- Slat Dimensions 65 x 17mm
- Slat Spacing 20mm
- Colour Powder coated to suit



SHELF FENCE

The Amedeo™ Shelf fence is a great design feature that can be added to multiple areas of your wardrobe system, like this slide out shoe rack. No more reaching in to get shoes, stack shoes in the most efficient way possible with a slide out shoe rack. Our designers can space the shelves depending on what types of shoes you have to maximise the number of shoes you can store away. Simply pop out the shelf to access your shoes.





MULTIFUNCTION FLOATING DESK

The ClosetPro® Multifunction Desk is great as a makeup station or kids desk. Wallhung to save space, with a convenient pop out drawer for storage. This desk can be installed anywhere in the home.



AMEDEO™ COAT HANGER

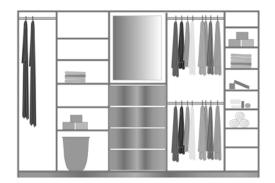
Finish your wardrobe off with the little things. Complete the room with a sleek $Amedeo^{TM}$ Hanger.

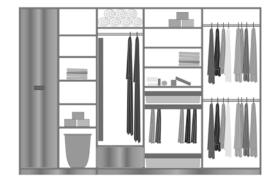


TYPICAL CONFIGURATIONS

We have some popular configurations to help inspire your own custom made wardrobe design. Talk to our wardrobe experts to work out what layout works best for your wardrobe space.


FLOOR STANDING CONFIGURATIONS



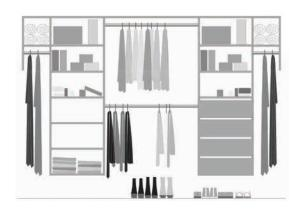









WALL HUNG CONFIGURATIONS











19



Outfit your entire wardrobe with a custom made ClosetPro® system from HomePlus. Choose from a range of materials, colours and accessories to create the perfect wardrobe storage system for your lifestyle.



EURO TOWER

The Euro tower is a kit set design that can be stand alone or integrated into a larger wardrobe organizer with wire shelving. The Euro tower is a great way to refurbish an existing wardrobe space. The Euro tower is available in white 16mm moisture resistant particle board. A great way to upspec your wardrobe is to add these stylish aluminium strip handles like the front of these drawers.

Stand alone Euro Tower with Aluminium Strip handles.

WIRE - WARDROBE ORGANISER TABLE BEEFE

WIRE WARDROBE ORGANISERS

Custom made wire wardrobe organisers are an epoxy coated steel wire ventilated shelving system, offering a high quality solution to storage problems. With a wide variety of shelving options, installing wire wardrobe systems can transform wardrobes and linen cupboards into well organised and clutter free spaces.

Wire wardrobe organisers come in a large range of wire shelving units, with an option to add drawer and shelf towers, baskets and other storage accessories for extra storage efficiency. All units are manufactured from steel which has been pre-treated, then finished in a hard, durable white powder coating. Two styles of shelving are available – Shelf and Hanger Rod or Linen Shelving which can be installed directly to walls and combined with support poles.





Linen Shelf

Shelf and Hanger Rod

Ventilated Shelving Advantages:

Increased air circulation, increased visibility of stored items, will not warp or collect moisture, maintenance free, durable.


Shelving Depth

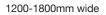
- Shelf & Rod 250mm, 300mm, 350mm, 400mm
- Linen 300mm, 400mm, 500mm
- Shelving Colour White
















1500-2400mm wide



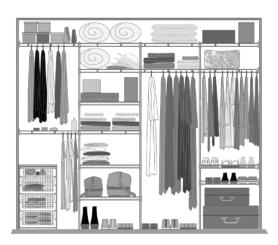
1500-2400mm wide



1200-1800mm wide



1500-2400mm wide



2400-3200mm wide

WARDROBE & INTERIOR DOORS 4200 Series with Seratone® Classic Polar Gloss Infill HomePlus





INTERIOR DOOR / WARDROBE

HomePlus Interior and Wardrobe doors come in a wide range of styles to suit your home and complement the storage system you have chosen. Constructed from high quality materials, HomePlus wardrobe and interior doors come in an extensive range of colours, designs and infill finishes. With a comprehensive range of styles and the help of the experienced HomePlus team, HomePlus doors can be adapted to suit any home; so you can get the look that you really want for your rooms.

4200 SERIES: INTERIOR DOOR / WARDROBE

By far the most popular door in the HomePlus range, the 4200 Series is a modern, compact, bottom rolling wardrobe and internal door system, designed to maximise access to storage space.

The grooved aluminium end style of the 4200 incorporates the handle, for a fresh, clean look that works with most room décor. Also available is a reversible heavy duty handle style, with a flat or grooved finish designed especially for larger doors.

Available in a wide range of finishes and colours, the 4200 can be configured to use up to four door panels, offering maximum flexibility. Melteca®, Seratone® or frosted/painted glass infill can

be combined with mid rails to produce modern, attractive door panels.

Traditional infills such as painted Gib® Board or a safety mirror can be used to match or highlight interior décor.

4200 Series doors have a quiet smooth operation and come in 3 standard frame colours or they can be custom made in a variety of Dulux powder coat colours.

- Max Height 2400mm. 2700mm Heavy Duty
- Max Panel Width 1200mm Standard
- Panel Options Single, Two, Three or Four
- Track Width Single 31mm, Double 61mm, Triple 91mm
- Handle style options Standard or Heavy Duty
- Mid Rail Options 30mm, Plain
- Infill Safety Mirror, Gib®, Melteca®, Seratone®, Glass
- Colours Standard Colours Pearl White, Off White, Satin Silver All other colours custom made to order





350 SERIES - SOFT CLOSE

As an interior door, the 350 series revolutionises the way we consider space. Internal doors are no longer an element of division – but of transition. Toughened glass panels allow light to flow through modifying surfaces and rooms.

As a wardrobe door the 350 series allows efficient access to storage space while also becoming a furnishing element, enhancing the overall look and feel of a bedroom.

Top hung or bottom rolling on tracks and custom made in a wide variety of powder-coat or anodised colours, the 350 Series versatility allows you to achieve everything from simple minimalist doors to heavily structured panel designs. 350 Series bottom rolling doors have an optional soft close feature, which slows the door panel to a gentle close.

- Max Height 2700mm
- Max Panel Width 1200mm
- Panel Options Top Hung Single or Double
- Bottom Rolling 2, 3 or 4
- Track Width Single (Top Hung) 43mm, Double 80mm, Triple - 122mm
- $\bullet \ \ \textbf{Mid Rail Options} \ 30 mm \ or \ 50 mm$
- Infill Mirror, Gib®, Melteca®, Seratone®
- Colours Standard Colour: Satin Silver All other colours custom made to order



350 TH Series Satin Anodised with Mistlite Toughened Glass Infill





800 SERIES - SLIDING

Another popular HomePlus door, the 800 series is a traditional wardrobe door system, with rear mounted bottom rollers and a choice of rounded fully framed or semi-frameless look panels.

The large adjustable wheel carriage and rear mounted configuration allow for maximum adjustment for out of level floors, while still providing smooth quiet panel movement.

Popular infills such as painted plasterboard or safety mirror can be used to blend with most contemporary and modern room décors.

Doors can be custom made in a variety of powder coat colours, as well as satin anodised finishes.

- Max Height 2400mm
- Max Panel Width 1200mm
- Panel Options Two, Three or Four
- Track Width Double 82mm Triple 122mm
- Frame Fully Framed or Semi-Frameless
- Infill Safety Mirror, Gib®, Melteca®, Seratone®
- Colours Standard Colour: Satin Silver All other colours custom made to order



800 Series Semi-Frameless Satin Anodised with Seratone® Classic Polar Gloss infill and Safety Mirror.



Available from:

Our team of professionals will help you to customise your new wardrobe, with an onsite consultation that includes a free measure and quote.

For more information call your local HomePlus store on 0800 466 375

*For warranty terms & conditions see www.homeplus.co.nz



www.homeplus.co.nz